





Comtech CDM-625 Advanced Satellite Modem Ver 1.3.0

TPC, CnC installed

INTRODUCTION

The CDM-625 Advanced Satellite Modem builds on Comtech EF Data's legacy of providing the most efficient satellite modems. It is the first modem to combine advanced Forward Error Correction (FEC) such as VersaFEC[®] and Low Density Parity Check (LDPC) codes with the revolutionary DoubleTalk® Carrier-in-Carrier[®] bandwidth compression, allowing for maximum savings under all conditions. This combination of advanced technologies enables multi-dimensional optimization, allowing satellite communications users to:

- Minimize operating expenses (OPEX)
- Maximize throughput without using additional transponder resources
- · Maximize availability (margin) without using additional transponder resources
- Minimize capital expenses (CAPEX) by allowing a smaller BUC/HPA and/or antenna
- Or, a combination to meet specific business needs

The advanced technologies and features of CDM-625 are covered by a number of U.S. patents including 7,254,188, 7,353,444, 7,415,659 and other pending patents.

APPI ICATIONS

Cellular Backhaul

- G.703 Trunking
- IP Trunking

- **TYPICAL USERS** • Mobile Operators
- Telecom Operators
 - Satellite Service
- Providers Government & Military
- Offshore & Maritime Communications • Enterprise
- Enterprise Offshore
- Communications on-the-Move
- · Satellite News Gathering

KEY FEATURES

- DoubleTalk Carrier-in-Carrier bandwidth compression
- Adaptive Coding and Modulation (ACM)
- IP Packet Processor with header compression, payload compression and advanced Quality of Service (QoS)
- Dual Band Capability: 70/140 MHz and L-Band in same unit
- Data Rate: 18 kbps to 25 Mbps
- Symbol Rate: 18 ksps to 12.5 Msps
- Modulation: BPSK, QPSK/OQPSK, 8-PSK/8-QAM, 16-QAM
- FEC: Viterbi, Sequential, Concatenated Reed Solomon, TCM, Turbo Product Code (TPC) (IESS-315 Compliant), LDPC Code and VersaFEC (low-latency LDPC)
- Widest Range of Data Interfaces: EIA-422/530, V.35, G.703 T1, G.703 E1, G.703 T2, G.703 E2, Quad G.703 E1, ASI, LVDS, HSSI, 4-port 10/100Base-T Ethernet
- 4-port Managed Ethernet Switch with VLAN and QoS
- Sub Mux to multiplex IP/Ethernet traffic with serial or G.703 traffic
- Drop & Insert for T1/E1
- Enhanced D&I++ for Single T1/E1 & Quad E1
- Management: 10/100Base-T Ethernet with SNMP, Distant End SNMP Proxy, HTTP ,Telnet and EIA-232/EIA-485
- Embedded Distant-end Monitor and Control (EDMAC)

- Automatic Uplink Power Control (AUPC)
- Engineering Service Channel (ESC/ESC++)
- Standard High Stability Internal Reference (± 6 x 10⁻⁸)
- 5-tap Adaptive Equalizer

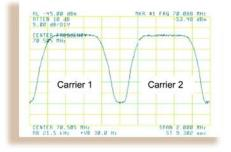
ENTER

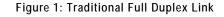
- L-Band TX: 10 MHz reference for BUC, FSK communications and optional BUC power supply
- L-Band RX: 10 MHz reference and LNB power supply
- Open Network Modes
- CDM-600/L emulation mode
- 1:1 and 1:10 redundancy switches available
- Backwards compatible with CDM-500/CDM-550, CDM-550T, CDM-570/L and CDM-600/L Satellite Modems
- Interoperable with many Comtech EF Data Satellite Modems: CDM-Qx/L, SDM-8000, 300A, and 300L3

DOUBLETALK CARRIER-IN-CARRIER

DoubleTalk Carrier-in-Carrier, based on patented "Adaptive Cancellation" technology, allows transmit and receive carriers of a duplex link to share the same transponder space.

Figure 1 shows the typical full duplex satellite link, where the two carriers are adjacent to each other. Figure 2 shows the typical DoubleTalk Carrier-in-Carrier operation, where the two carriers are overlapping, thus sharing the same spectrum.





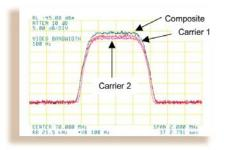


Figure 2: Duplex Link with DoubleTalk Carrier-in-Carrier

CDM-625 Advanced Satellite Modem with DoubleTalk Carrier-in-Carrier

When observed on a spectrum analyzer, only the Composite is visible. Carrier 1 and Carrier 2 are shown in Figure 2 for reference only.

DoubleTalk Carrier-in-Carrier is complementary to all advances in modem technology, including advanced FEC and modulation techniques. As these technologies approach theoretical limits of power and bandwidth efficiency, DoubleTalk Carrier-in-Carrier utilizing advanced signal processing techniques provides a new dimension in bandwidth and power efficiency.

As DoubleTalk Carrier-in-Carrier allows equivalent spectral efficiency using a lower order modulation and/or FEC Code, it can simultaneously reduce CAPEX by allowing a smaller BUC/HPA and/or antenna. Alternatively, DoubleTalk Carrier-in-Carrier can be used to achieve very high spectral efficiencies E.g., DoubleTalk Carrier-in-Carrier when used with 16-QAM approaches the bandwidth efficiency of 256-QAM (8 bps/Hz).

When combined with VersaFEC or LDPC/TPC, it can provide unprecedented savings in transponder bandwidth and power utilization. This allows for its successful deployment in *bandwidth-limited* and *power-limited* scenarios, as well as reduction in Earth Station BUC/HPA power requirements.

VERSAFEC FORWARD ERROR CORRECTION

CDM-625 is the first modem to offer VersaFEC, a patented (covered by U.S. patents 7,353,444 and 7,415,659; other patents pending) system of high performance short-block lowlatency LDPC codes designed to support latency-sensitive applications, such as cellular backhaul over satellite. VersaFEC provides excellent coding gain with lowest possible latency. VersaFEC's Eb/No performance is similar to that of DVB-S2 (short block) or LDPC (16k block) with 70-90% lower latency. Compared to TPC, VersaFEC can provide coding gain of 1.0 dB or more.

ADAPTIVE CODING & MODULATION (ACM)

Satellite users have traditionally relied on worst case link margin to overcome rain fade which leads to significant inefficiencies. ACM converts the fade margin into increased throughput – gain of 100% or more is possible. The CDM-625 with VersaFEC was specifically architected to support ACM for IP/Ethernet traffic. ACM maximizes throughput under all conditions – rain fade, inclined orbit satellite operation, antenna mis-pointing, noise, interference and other impairments.

VersaFEC ACM can provide almost 85% reduction in latency compared to DVB-S2 (short block).

ACM can also be used with DoubleTalk Carrier-in-Carrier.

LOW DENSITY PARITY CHECK CODES (LDPC) & TURBO PRODUCT CODES (TPC)

CDM-625 offers an integrated LDPC and 2nd Generation TPC codec. LDPC is an advanced Forward Error Correction technique capable of providing performance much closer to Shannon limit. The current LDPC implementation can provide 0.7 to 1.2 dB additional coding gain compared to an equivalent TPC code.

In order to take full advantage of the increased coding gain provided by LDPC, Comtech EF Data has developed a patented 8-QAM modulation (U.S. patent 7,254,188) that allows for acquisition and tracking at much lower Eb/No compared to 8-PSK.

DUAL BAND CAPABILITY

CDM-625 supports 70/140 MHz and L-Band capability in the same unit with independently selectable transmit and receive IF. This simplifies sparing and stocking in networks requiring 70/140 MHz and L-Band units.

4-PORT MANAGED ETHERNET SWITCH WITH VLAN & QoS

CDM-625 base modem incorporates a 4-port 10/100Base-T managed Ethernet switch with VLAN capability and prioritybased Quality of Service (QoS). Access (Native) Mode and Trunk Mode are supported. Traffic can be prioritized using portbased priority or VLAN priority. The maximum Ethernet frame size is 1536 bytes.

IP PACKET PROCESSOR

The IP Packet Processor enables efficient IP networking and transport over satellite by adding routing capability with very low overhead encapsulation, header compression, payload compression and Quality of Service to the CDM-625. The advanced QoS combined with header and payload compression ensures the highest quality of service with minimal jitter and latency for real-time traffic, priority treatment of mission critical applications and maximum bandwidth efficiency.

Header Compression

The IP Packet Processor incorporates industry-leading header compression for IP traffic. Header compression can reduce the 40 byte IP/UDP/RTP header to as little as 1 byte. For TCP/IP, the 40 byte header is reduced to as little as 3 bytes. For applications such as VoIP, header compression can provide bandwidth savings exceeding 60%. E.g. the 8 kbps G.729 voice codec requires 24 kbps of IP bandwidth once encapsulated into an IP/UDP/RTP datagram. With header compression, the same voice call needs about 8.5 kbps – a saving of almost 65%. And, bandwidth requirements for typical Web/HTTP traffic can be reduced by 10% or more with TCP/IP header compression.

Payload Compression

The IP Packet Processor incorporates industry-leading payload compression for IP traffic. Implemented in the hardware for maximum throughput and efficiency, payload compression can reduce the required satellite bandwidth by as much as 40-50%.

Streamline Encapsulation (SLE)

The IP Packet Processor incorporates Comtech EF Data's patent-pending very low overhead Streamline Encapsulation (SLE). SLE can reduce the encapsulation overhead by as much as 65% compared to industry standard HDLC.

Advanced Quality of Service (QoS)

The IP Packet Processor incorporates multi-level QoS to ensure the highest quality service with minimal jitter and latency for real-time traffic, priority treatment of mission critical applications and maximum bandwidth efficiency.



Supported modes are:

- DiffServ Industry-standard method of providing QoS enabling seamless co-existence in networks that implement DiffServ
- Max/Priority Provides multi-level traffic prioritization with the ability to limit maximum traffic per priority class
- Min/Max Provides a Committed Information Rate (CIR) to each user defined class of traffic with the ability to allow a higher burstable rate depending on availability

QUAD E1 INTERFACE (QDI) WITH ENHANCED D&I++

The CDM-625 supports a Quad E1 interface that can aggregate up to four full or fractional E1s into a single carrier, with very low overhead. This provides significant CAPEX savings by reducing the number of modems and could possibly reduce the BUC/HPA size by eliminating the multi-carrier backoff. A proprietary, closed network Drop & Insert (D&I++) allows for Dropping or Inserting any combination of 1 to 31 time slots on each E1. D&I++ is supported for E1-CCS only.

For QDI operation, all E1s must have a common clock source.

IP SUB MULTIPLEXER

The IP Sub Mux allows multiplexing IP/Ethernet traffic with serial or G.703 traffic into a single carrier. This is particularly useful for cellular backhaul when both E1 and IP backhaul is required. This reduces the number of modems and could possibly reduce the BUC/HPA size by eliminating the multicarrier backoff.

EDMAC & AUPC

The CDM-625 supports EDMAC, EDMAC-2, EDMAC-3 and AUPC. EDMAC/EDMAC-2/EDMAC-3 can be used to monitor and control the distant end of a satellite link using a proprietary overhead channel. EDMAC-3 is also used for SNMP management of the distant end modem. AUPC enables automatic uplink power control for a duplex link.

MANAGEMENT & SNMP PROXY

The modem can be managed via the front panel, the remote M&C port (EIA-232/EIA-485), or the 10/100Base-T Ethernet port. With support for SNMP, HTTP and Telnet, the modem can be easily integrated into an IP-based management system.

The CDM-625 can also act as SNMP proxy for the distant end modem. This allows distant end modem management using SNMP without requiring an end-to-end IP link.

CDM-600/CDM-600L EMULATION MODE

CDM-625 can be placed in CDM-600 or CDM-600L emulation mode. This permits easy integration into an existing CDM-600/L setup without changes to M&C platform or redundancy switches.

FEATURE ENHANCEMENTS

Enhancing the capability of the CDM-625 in the field is easy. Features that do not require additional hardware can be added on site, using FAST access codes purchased from Comtech EF Data.

SYSTEM SPECIFICATIONS

Data Rate	18 kbps to 25 Mbps, in 1 bps steps	
	(Modulation, FEC & Data Interface dependant)	
Symbol Rate	18 ksps to 12.5 Msps	
Operating Frequency	50 – 180 MHz (Standard) AND 950 – 2000 MHz (Option), 100 Hz Resolution, Independent TX and RX operation	
Major Operating Modes	Open Network, per IESS-308 / 309 / 310 / 314	
(See User Manual For	Transparent, Closed Network per IESS-315	
Details)	LDPC / TPC Codec (Optional Plug-in Module) VersaFEC Codec (Optional Plug-in Module) with Adaptive	
	Coding & Modulation or Constant Coding & Modulation	
	EDMAC Framed with/without AUPC	
	RS Outer Codec	
	High Rate ESC / Enhanced ESC (ESC++)	
	Drop & Insert (D&I) /Enhanced D&I++	
	Quad E1 Drop & Insert (QDI) DoubleTalk Carrier-in-Carrier (Optional Plug-in Module)	
FEC Options		
None	Uncoded BPSK/QPSK/OQPSK	
Viterbi: k=7, per	Rate 1/2 BPSK/QPSK/OQPSK	
IESS-308/309	Rate 3/4 QPSK/OQPSK	
	Rate 7/8 QPSK/OQPSK	
Viterbi with Reed	Rate 3/4 16-QAM	
Solomon	Rate 7/8 16-QAM	
Sequential	See CDM-625 User Manual for details	
Reed Solomon	Open Network and Closed Network modes	
TCM (Per IESS-310)	8-PSK/TCM Rate 2/3	
Integrated LDPC and	LDPC Code Rates Rate 1/2 BPSK/QPSK/OQPSK	
TPC (2 nd Gen) Codec (Optional Plug-in	Rate 2/3 QPSK/QPSK/8-PSK/8-QAM	
Module)	Rate 3/4 QPSK/OQPSK/8-PSK/8-QAM/16-QAM	
	TPC Code Rates	
	Rate 5/16 BPSK	
	Rate 21/44 BPSK/QPSK/OQPSK	
	Rate 3/4 QPSK/OQPSK/8-PSK/8-QAM/16-QAM Rate 7/8 QPSK/OQPSK/8-PSK/8-QAM/16-QAM	
	Rate 0.95 QPSK/OQPSK/8-PSK/8-QAM	
VersaFEC Codec	BPSK Rate 0.488	
(Optional Plug-in	QPSK Rate 0.533, 0.631, 0.706, 0.803	
Module)	8-QAM Rate 0.642, 0.711, 0.780	
	16-QAM Rate 0.731, 0.780, 0.829, 0.853	
Scrambling	IDR Mode, no RS, – per ITU V.35 (Intelsat variant)	
	IBS mode, no RS – per IESS-309, externally frame synchronized	
	Transparent Closed Network mode, no RS or TPC/LDPC –	
	per ITU V.35 (Intelsat variant)	
	EDMAC mode, no RS coding – externally frame synchronized	
	(proprietary) TPC/LDPC modes – externally frame synchronized	
	(proprietary)	
	All RS modes – externally frame synchronized per	
	IESS-308/309/310	
Management	10/100Base-T Ethernet with SNMP, HTTP and Telnet support, EIA-232, EIA-485 (2- or 4-wire)	
Form C Relays	Hardware fault, RX and TX Traffic Alarms, Open Network Backward Alarms	
External Reference	BNC Connector	
(Input OR Output)	<u>Input</u> : 1, 2, 5, or 10 MHz, -6 dBm to	
· · · · · · · · · · · · · · · · · · ·		
	+10 dBm, 50 Ω/75 Ω (nominal)	
	+ 10 dBm, 50 Ω2/75 Ω2 (nominal) <u>Output</u> : 10 MHz, 2.7 V peak-to-peak ± 0.4 V, Low Impedance Output	



CDM-625 Advanced Satellite Modem with DoubleTalk Carrier-in-Carrier

DATA INTERFACES		
EIA-422/-530 DCE, Up to 14 Mbps		
V.35 DCE, Up to 14 Mbps	25-pin D-sub (Female)	
LVDS Serial , Up to 25 Mbps	25-pin D-sub (Female)	
HSSI Serial , Up to 25 Mbps		
G.703 T1, 1.544 Mbps (Balanced 100 Ω)		
G.703 T2, 6.312 Mbps (Unbalanced 75 Ω or balanced 110 Ω)	9-pin D-sub (Female) or	
G.703 E1, 2.048 Mbps (Unbalanced 75 Ω or balanced 120 Ω)	BNC (Female)	
G.703 E2, 8.448 Mbps (Unbalanced 75 Ω)		
ASI, Up to 25 Mbps	BNC (Female)	
Additional 2.048 Mbps E1 Ports for Quad-E1 (Balanced 120 Ω)	9-pin D-sub (Female)	
Overhead Data	44-pin High-density D-sub (Male)	
Modem Alarms	15-pin D-sub (Male)	
4-port 10/100Base-T Managed Ethernet Switch (Optional IP Packet Processor Available)	4 x RJ-45	

MODULATOR

WODULATUR		
Frequency Stability	\pm 0.06 ppm (± 6 x 10-8), 0° to 50°C (32° to 122° F) with Internal Reference	
Transmit Filtering	Per IESS-308	
Transmit Filter Rolloff	25%, 35%	
Harmonics and Spurious	Better than -60 dBc/4 kHz (typically <-65 dBc/4kHz) Measured from 1 to 500 MHz (50-180 MHz band) Measured $F_0 \pm 500$ MHz (950-2000 MHz band)	
Transmit On/Off Ratio	-60 dBc minimum	
Output Phase Noise	< 0.480° rms double sided, 100 Hz to 1 MHz	
Output Power	50-180 MHz: 0 to -25 dBm, 0.1 dB steps (0 to -20 dBm in CDM-600 emulation mode) 950-2000 MHz: 0 to -40 dBm, 0.1 dB steps (0 to -45 dBm in CDM-600L emulation mode, but power accuracy and spurious only guaranteed to -40 dBm)	
Power Accuracy		

Output Impedance & Return Loss	50-180 MHz: 50 Ω /75 Ω , 16 dB minimum return loss (18 dB typical), BNC Connector 950-2000 MHz: 50 Ω , 19 dB minimum return loss (21 dB typical), Type-N Connector	
Clocking Options	Internal, ± 0.06 ppm (SCT) External, locking over a ± 100 ppm range (TT) Loop timing (RX satellite clock) – supports asymmetric operation External Clock	
External TX Carrier Off	By TTL 'low' signal or external contact closure	
BUC Reference (10 MHz)	Via TX IF center conductor, 10.0 MHz \pm 0.06 ppm (With internal reference), selectable ON/OFF, 0.0 dBm \pm 3 dB	
BUC Power Supply (HW Option)	24 VDC, 4.17 Amps max., 90 W @ 50° C 48 VDC, 3.125 Amps max., 150 W @ 50° C (180 W @ 30° C) Supplied through TX IF center conductor and selectable ON/OFF via M&C control.	
DEMODULATOR		
Input Power Range, Desired Carrier	50-180 MHz: -105 + 10 log (symbol rate) to -70 + 10 log (symbol rate) dBm 950-2000 MHz: -130 + 10 log (symbol rate) to -80 + 10 log (symbol rate) dBm	
Max Composite Operating Level	50-180 MHz: 94 – 10 log (symbol rate, desired carrier) dBc, +10 dBm max., with the additional requirement that within ± 10 MHz of the desired carrier the composite power is ≤ +30 dBc 950-2000 MHz: 102 – 10 log (symbol rate, desired carrier) dBc, +10 dBm max., with the additional requirement that within ± 10 MHz of the desired carrier the composite power is ≤ +30 dBc	
Absolute Maximum	+20 dBm	
Adaptive Equalizer	5-tap design, selectable ON/OFF	
Acquisition Range	Programmable in 1kHz increments Below 64 ksymbols/sec: ± 1 kHz to ± (Rs/2) kHz, where Rs = symbol rate in ksymbols/sec Between 64 and 389 ksymbols/sec: ± 1 kHz to ± 32 kHz Above 389 ksymbols/sec: ± 1 kHz to ± (0.1 * Rs) kHz, up to a maximum of ± 200 kHz	
Acquisition Time	Highly dependent on data rate, FEC rate, and demodulator acquisition range. E.g.: 120 ms average at 64 kbps, R1/2 QPSK, ± 10 kHz acquisition sweep range, 6 dB Eb/No	
Plesiochronous/ Doppler Buffer	Selectable from 64 to 262,144 bits, in 16-bit steps (Additional limitations for G.704 frame boundaries)	
Receive Clock	RX Satellite, TX Terrestrial, External Reference	
Clock Tracking	± 100 ppm minimum	
LNB Reference (10 MHz)	Via RX IF center conductor, 10.0 MHz ± 0.06 ppm (With internal reference), selectable ON/OFF, -3.0 dBm ± 3 dB	
LNB Voltage	Selectable ON/OFF, 13 VDC, 18 VDC per DiSEq 4.2 and 24 VDC at 500 mA maximum	
Monitor Functions	E₀/N₀estimate, Corrected BER, Frequency offset, Buffer fill state, Receive signal level	



CDM-625 Advanced Satellite Modem with DoubleTalk[®] Carrier-in-Carrier[®]



DOUBLETALK CARRIER-IN-CARRIER

Delay Range	0 to 330 ms
Power Spectral Density Ratio (Interferer to Desired)	BSPK/QPSK/8-PSK/8-QAM: -7 dB to +11 dB 16-QAM: -7 dB to +7 dB
Maximum Symbol Rate Ratio	3:1 (TX:RX or RX:TX)
Eb/No Degradation	<u>0 dB Power Spectral Density Ratio</u> BPSK/QPSK/OQPSK: 0.3 dB 8-QAM: 0.4 dB 8-PSK: 0.5 dB 16-QAM: 0.6 dB +10 dB Power Spectral Density Ratio Additional 0.3 dB
Satellite Restrictions	Satellite in "loop-back" mode (i.e., the Transmit Station can receive itself) "Non-processing" satellite (i.e., does not demodulate or remodulate the signal)

ENVIRONMENTAL AND PHYSICAL

Temperature	Operating: 0 to 50°C (32 to 122°F)	
	Storage: -25 to 85°C (-13 to 18	5°F)
Power Supply	100 – 240 VAC, +6%/-10%, 50/60 Hz, Auto sensing -48 VDC (HW Option)	
Power Consumption	48 W (typical with TPC/LDPC Codec and Carrier-in- Carrier module installed), 55 W (max.) 60 W (typical with TPC/LDPC Codec, IP Packet Processor and Carrier-in-Carrier module installed), 67 W max. 280 W (typical with TPC/LDPC Codec, Carrier-in- Carrier module and 48 VDC BUC power supply installed), 300 W (max.)	
Physical Dimensions (height x width x depth) (1RU)	1.75" x 19.0" x 17.65" (4.4 x 48 x 44.8 cm) approximate	
Weight	10.8 lbs (4.9 kg) maximum, with all option modules and 48 VDC BUC power supply installed	
CE Mark	EN 55022 Class B (Emissions) EN 50082-1 (Immunity) EN 60950 (Safety) EN 61000-3-2 EN 61000-3-3 EN 61000-4-2	EN 61000-4-4 EN 61000-4-5 EN 61000-4-6 EN 61000-4-8 EN 61000-4-9 EN 61000-4-11 EN 61000-4-13
FCC	Part 15 Class B	

AVAILABLE OPTIONS

Hardware	100 – 240 VAC, 175W AC Primary Power Supply	
Hardware	-48 VDC, 125 W Primary Power Supply	
Hardware	24 VDC, 90 W @ 50° C BUC Power Supply, AC or DC	
	Primary Power Supply	
Hardware	48 VDC, 150 W @ 50° C (180 W @ 30° C) BUC Power	
	Supply, AC or DC Primary Power Supply	
Hardware	Integrated TPC (2 nd Generation) and LDPC Codec	
	Module	
Hardware	DoubleTalk Carrier-in-Carrier Module	
Hardware	VersaFEC Codec Module	
Hardware	IP Packet Processor	
FAST	L-Band IF (in addition to 70/140 MHz)	
FAST	Modem Data Rate – 10 Mbps, 15 Mbps, 20 Mbps or	
	25 Mbps	
FAST	8-PSK and 8-QAM Modulation (8-QAM requires	
	TPC/LDPC or VersaFEC Codec)	
FAST	16-QAM Modulation	
FAST	TPC/LDPC Codec Data Rate – 10 Mbps, 15 Mbps,	
	20 Mbps or 25 Mbps	
FAST	DoubleTalk Carrier-in-Carrier License (Full) – 512 kbps,	
	1.1 Mbps, 2.5 Mbps, 5 Mbps, 10 Mbps, 15 Mbps,	
	20 Mbps or 25 Mbps	
FAST	DoubleTalk Carrier-in-Carrier License (Fractional) –	
	2.5 Mbps, 5 Mbps, 10 Mbps, 15 Mbps, 20 Mbps or	
	25 Mbps	
FAST	VersaFEC Codec Data Rate (CCM) – 2.5 Mbps, 5 Mbps	
FACT	or 16 Mbps	
FAST	VersaFEC Codec Symbol Rate (ACM) – 300 ksps,	
FACT	1.2 Msps or 4.1 Msps	
FAST	Open Network – IBS with High Rate IBS ESC, IDR and	
FACT	Audio	
FAST	D&I / D&I++ For Single Port T1/E1	
FAST	D&I++ For Quad E1 Port 2, 3 and 4	
FAST	Quality of Service (requires IP Packet Processor)	
FAST	Header Compression (requires IP Packet Processor)	
FAST	Payload Compression (requires IP packet processor)	
ACCESSORIES		
CRS-170A	1:1 Modem Redundancy Switch (L-Band)	
CRS-180	1:1 Modem Redundancy Switch (70/140 MHz)	
CRS-300	1:10 Modem Redundancy Switch	
	(Not available with IP Packet Processor)	
CRS-280	1:10 IF Redundancy Switch (70/140 MHz)	
CRS-280L	1:10 IF Redundancy Switch (L-Band)	



2114 West 7th Street, Tempe, Arizona 85281 USA Voice 1 480 333 2200 Fax 1 480 333 2540 Email sales@comtechefdata.com

Comtech EF Data reserves the right to change specifications of products described in this document at any time without notice and without obligation to notify any person of such changes. Information in this document may differ from that published in other Comtech EF Data documents. Refer to the website or contact Customer Service for the latest released product information.